

Runner	Venue	Recommended (Estimate Time		
Full Marathon 9 , G , G (M)	osaka-jo Hall	JR Osaka Loop Line	Osaka Jo Koen Sta. (Exit No.2)	Approx.	
 (excl. Charity runners) If you are already dressed, Morinomiya Sta. is the closest station as check-in baggage is in near WW Hall. There are Multi-purpose tent in near check-in baggage area. 		Osaka Metro Nagahori Tsurumi Ryokuchi Line	Osaka Business Park Sta. (Exit No.1)	5 mins.	
		JR Osaka Loop Line/ Keihan Line	Kyobashi Sta. (From the bridge "Osaka-jo Kyobashi Promenade")	Approx. 15 mins	
720 <naniwa></naniwa>	Arround WW Hall	Osaka Metro Chuo Line/ Nagahori Tsurumi Ryokuchi Line	Morinomiya Sta. (Exit No.3-A, No.3-B)	Approx. 5 mins.	
<naniwa> marathon</naniwa>		JR Osaka Loop Line	Morinomiya Sta. (Exit North)	Approx. 7 mins.	

Station on the raceday

CHECK LIST a day before Required time to the venue from each station (on foot)

Did you tie the timing chip on you shoes? See figure on right (If you don't know how to put it on, please come to the information on the race day.)

Did you wear the Security band on your wrist? Did you pin the **athlete bib** on the uniform for the race?

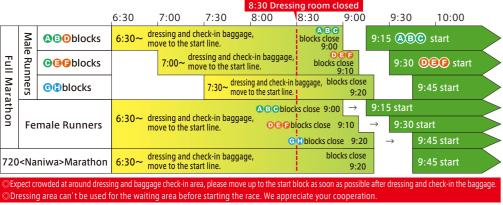
□(Applicable person only) Did you stick the baggage sticker on your baggage?

□Are you feeling well? Please refrain from participating if you have symptoms of fever or are feeling unwell. We also recommend that you bring your health insurance card in case of unforeseen conditions.

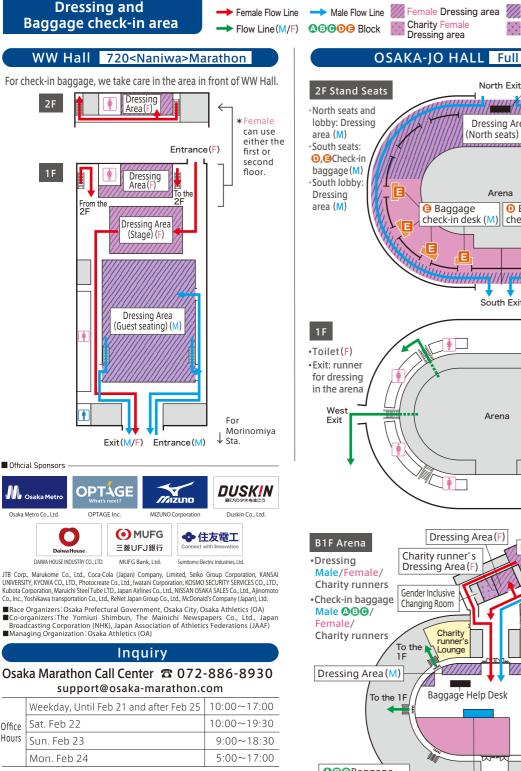
□Please prepare cash or a transportation IC card just in case.(Required for those who retire and are unable to board the pick-up bus to return to the finish point by public transportation.)

□(If the weather forecast is for rain) Please bring a folding umbrella or other rainy gear long umbrellas cannot be checked in baggage. As rain and cold protection, please be prepared to keep you warm with a cap, poncho, arm warmers, gloves, Vaseline, etc.

Timing chip



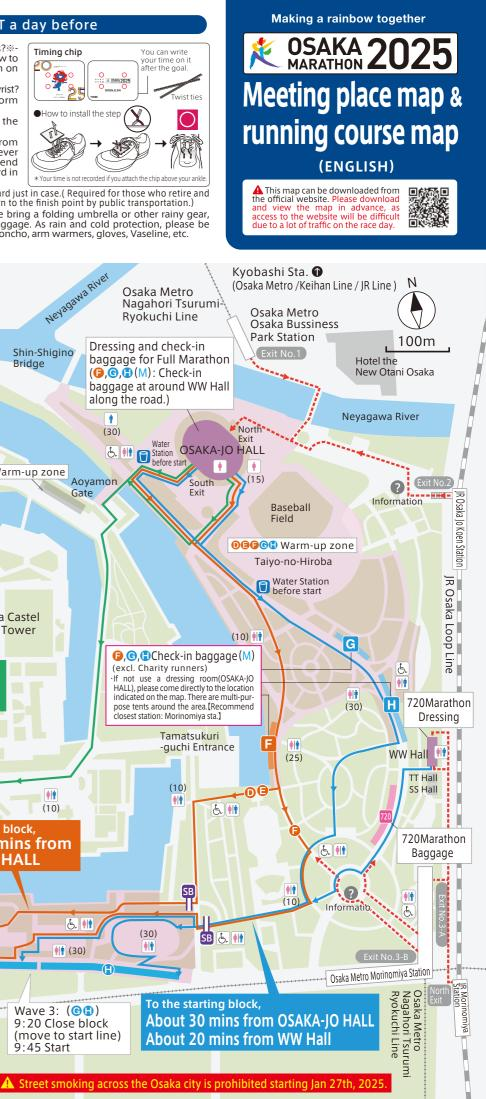
Baggage emale Dressing area Male Dressing area **OSAKA MARATHON 2025** Charity Male Check-in baggage/ Dressing area Start Area Map Full Marathon: Dressing at OSAKA-JO Hall 720<Naniwa>Marathon: Dressing at WW Hall OSAKA-JO HALL Full Marathon Baggage Help Desk Shin-Shigino North Exit 2F Stand Seats Bridae * Male GOG Only ·North seats and check-in Access to the runners area is Runners lobby: Dressing baggage is Dressing Area restricted other than runners. Area n around area (M) (North seats) (N WW Hall South seats: Starting blocks ●, Check-in The flow baggage (M) 086 GÐ line to South lobby Line up Arena Dressina area **BBC** Warm-up zone area (M) Baggage 🕖 Baggage -> Runner visiting route Aoyamor check-in desk (M) check-in desk (M Dressing area/Baggage area Gate **F G H Check-in baggage (M)** (excl. Charity runners) 720 720<Naniwa>Marathon Check-in baggage 👬 🛃 Toilet (Qty.) 🛛 🐉 Medical Station SB Security band check gate/ help desk South Exit *There are no Information (M) Male (F) Female toilets for ma 1F before the race 4 Osaka Castel Toilet(F) Main Tower •Exit: runner for dressing in the arena START To the starting block West East About 20 mins from Arena Exit Exit **OSAKA-IO HALL** Osaka Prefectural Office **Medical Station Before Start** Ootemon SB Gate 44 For Dressing Area (F) **B** (15) £ 🛉 B1F Arena (10) Osaka lo Dressing Area (F) koen Sta Charity runner's Dressing To the starting block Dressing Area (F) runners Male/Female/ About 30 mins from entrance Charity runners (15) **OSAKA-JO HALL** Gender Inclusive Charity runner's •Check-in baggage Wave 1: (**ABC**) Changing Room Dressing Area/ Male **QOO**/ 9:00 Close block E. 1 Check-in baggage/(M 9:15 Start Female/ Charity Charity runners To the To the ÷ i Lounge 1F E. 11 [Caution] Crossing to the side of the Osaka Castle Park is not allowed. Dressing Area (M) Dressing Area (M) **i** (30) Wave 2:(00) Baggage Help Desk To the 1F To the 1 9:10 Close block (move to start line) 9:30 Start Wave 3: (**G**]) Osaka Metro 9:20 Close block It is not possible to move to the start block Chuo Line (move to start line) **∆**B**⊙**Baggage from routes other than the listed flow line. 9:45 Start Baggage check-in desk (M) check-in desk (F)

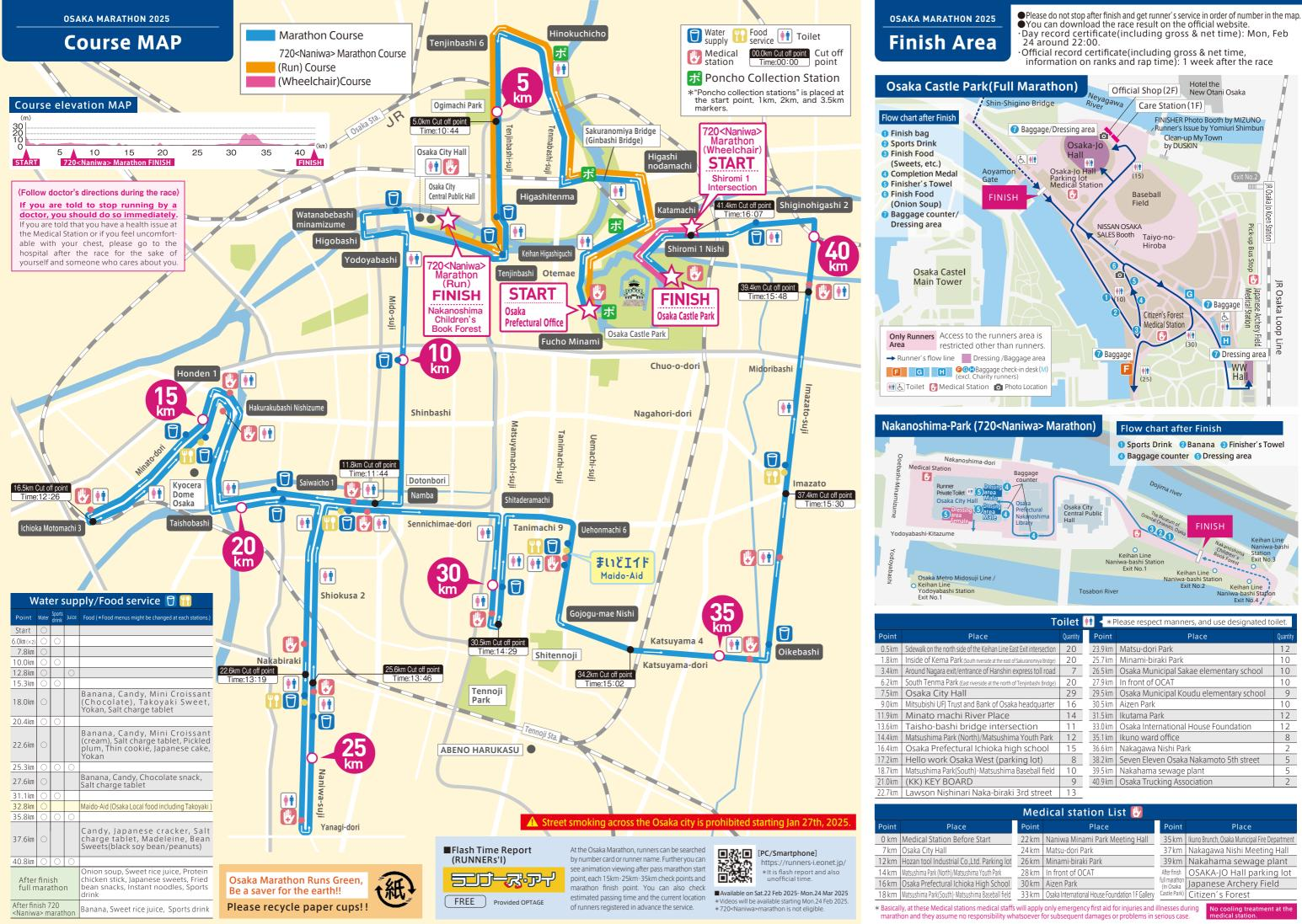


Various information about the race, we will be announced at any time race official website https://www.osaka-marathon.com/2025/en/

Office

Hours





	Mec	lical stationList 関					
	Point	Place	Point	Place			
	22 km	Naniwa Minami Park Meeting Hall	35 km	Ikuno Brunch, Osaka Municipal Fire Department			
	24 km	Matsu-dori Park	37km	Nakagawa Nishi Meeting Hall			
king lot	26 km	Minami-biraki Park	39km	Nakahama sewage plant			
Park	28 km	In front of OCAT	After finish	OSAKA-JO Hall parking lot			
School	30 km	Aizen Park	full marathon (In Osaka	Japanese Archery Field			
eball field	33 km	Osaka International House Foundation 1F Gallery	Castle Park)	Citizen' s Forest			
cal staffs	al staffs will apply only emergency first aid for injuries and illnesses during No cooling treatment at the						